

ECHIQUIER CONVEXITE SRI EUROPE D

MARCH 2024 (data as of 03/31/2024)



Echiquier Convexité SRI Europe applies a conviction-driven management approach largely based on a bottom-up process to identify the best investment vehicles possible. Investing in convertible bonds and equivalent securities of the European Union, it seeks to optimize convexity and maximize the risk/return ratio of the fund.



Net assets



Characteristics

Inception date	01/09/2013
ISIN	FR0010979039
Bloomberg code	AAMACED FP
Base currency	EUR
Income allocation	Capitalisation and/or distrib.
Ref. Indic.	REFINITIV EUROPE FOCUS HEDGED CB (EUR)
SFDR classification	Article 8

Financial information

Subscription/ redemption fee	3% max. / None
Yearly management fees	0,70% incl. taxes
Performance fee	No
Valorisation frequency	Daily
Cut off	Noon
Settlement	D+2
Fund administrator	Société Générale
Custodian	BNP Paribas SA

Risk and reward profile (%)

(based on weekly figures)

	lyear 3	Years 5	Years
Fund volatility	4.2	6.7	7.1
Ref. indicator volatility	6.3	7.7	7.7
Sharpe ratio	0.2	Neg	Neg
Beta	0.6	0.7	0.8
Correlation	0.9	0.8	0.9
Information ratio	-0.9	-0.5	-0.6
Tracking error	2.8	4.1	3.4
Max. drawdown of the fund	-4.5	-23.5	-23.9
Max. drawdown of the benchmark	-5.5	-21.9	-21.9
Time to recovery (business days)	32.0	-	-

Lower risk ← 1)-2)-3-4)-

This indicator represents the risk profile shown in the KID. The risk indicator is based on the assumption that you hold units for 2

5

6

Warning: the real risk can be very different if you opt for an exit before this period, and you could get less in return.

Recommended investment horizon



Highest risk

7

Fund Manager comments

Echiquier Convexité SRI Europe D turned in a positive monthly performance of 1.22% and of 1.93% year-to-date.

The first quarter ended with a third consecutive month of gains for risky assets, with many equity markets hitting all-time highs. Investors seem reassured by a combination of good news on the macroeconomic front and in terms of corporate results. Echiquier Convexité SRI Europe has performed well, buoyed both by the rise in its equity underlyings and by the tightening of credit spreads, while implied volatility continues its long, slow erosion. The fund benefited in particular from SPIE's very good results, with a 2023 growth/margins ratio above expectations and an upwardly revised outlook rewarding the excellent work of management. There was just one issue of note in March: the Citigroup exchangeable bond into LVMH 2029 for €375 million. We took part in this placement, which we saw as an attractive alternative to our position in the JPM exchangeable bond for LVMH 2024, which had moved out of its convexity zone with an equity sensitivity of over 90%. This profit-taking maintains the fund's cautious characteristics in a market that will be looking for a new direction.

Evolution of the performance of the fund and its reference indicator since inception (base 100)



Cumulative performance (%)

+1.2	+2.1
+19	
1.5	+3.4
-12.8	-6.5
-6.5	+3.9
+0.1	+18.4
+4.9	+31.5
	-12.8 -6.5 +0.1

Annualised performance (%)

	Fund	Ref. Indic.
1 year	+3.7	+5.6
3 Years	-4.5	-2.2
5 Years	-1.3	+0.8
10 years	0.0	+1.7
Since inception	+0.4	+2.5

Performance history (%)

											rea	11		
	Jan	Feb	Mar	Apr	Мау	Jun	Jul	Aug	Sep	Oct	Nov	Dec	Fund	Ref. Indic.
2015	+5.0	+3.0	+1.3	-1.2	+0.1	-2.0	+1.1	-2.8	-1.8	+3.0	+1.0	-1.2	+5.6	+7.6
2016	-2.4	-0.8	+1.7	-1.2	+1.1	-2.2	+2.0	+0.2	+0.3	+0.1	-0.2	+2.5	+1.0	-0.4
2017	-0.5	+0.9	+0.8	+0.8	+0.7	-1.2	-0.1	-0.8	+1.3	+1.4	-0.4	-0.0	+3.0	+3.5
2018	+0.7	-1.2	-1.1	+1.3	-1.1	-1.3	+0.1	-0.3	+0.7	-2.3	-1.0	-2.0	-7.2	-4.9
2019	+1.4	+1.9	+0.9	+2.2	-2.4	+1.9	+0.5	-0.3	+0.4	-0.2	+0.6	+0.6	+7.6	+11.4
2020	+0.2	-0.4	-7.5	+2.5	+1.5	+1.6	+0.5	+2.0	+0.0	-0.9	+3.1	+1.6	+3.8	+6.7
2021	+0.3	-0.6	+0.3	+1.0	-2.2	+0.4	+0.8	+0.8	-2.4	+0.9	+0.1	+1.2	+0.5	+0.9
2022	-3.9	-3.0	-0.8	-1.0	-6.9	-6.0	+4.0	-1.9	-4.8	+2.5	+2.7	-1.3	-19.2	-15.8
2023	+3.6	-0.3	+0.3	+0.3	-0.9	+0.9	-0.0	-0.9	-1.3	-1.7	+3.0	+2.4	+5.4	+5.4
2024	+0.2	+0.5	+1.2										+1.9	+3.4

For more information

The fund is invested on financial markets. It presents a risk of capital loss. Past performance is not a reliable indicator of future performance and is not constant over time. Performance of the fund and the benchmark are calculated net of income (as of the 2013 financial year). Until 2012, however, the performance of the benchmark did not include income. This commercial document aims to inform you in a simple way on the fund's characteristics. For more information about risks and fees, please refer to the KID, prospectus or contact your usual representative. The remuneration of the distributor represents a maximum of 50% of the management fee. The fund is in compliance with Swiss law on distribution to qualified investors in Switzerland. The representative of the fund in Switzerland is Carnegie Fund Services SA, 11, rue du General-Dufour, 1204 Geneva, Switzerland. Investors may obtain from the Swiss representative, free of charge, the fund's documents, such as the prospectus, the regulation, the key investor information documents (KIDS) and the financial reports. This document may be published, transmitted or distributed but does not constitute an offer to the public in Switzerland. The recipients of this document in Switzerland must not send it to a a third party without first consulting their legal advisor or other professional advisor or the representative. For the shares of the fund distributed to qualified investors in Switzerland, the place of jurisdiction is in Geneva. 4 stars in Morningstar category Convertible Bond - Europe as at 29/02/2024. © 2024 Morningstar, Inc. All Rights Reserved. The information contained herein: (1) is proprietary to Morningstar; (2) may not be copied or distributed; and (3) is not warranted to be accurate, complete or timely. Neither Morningstar nor its content providers are responsible for any damages or losses arising from any use of this information. Past performance is no guarantee of future results.

LA FINANCIERE DE L'ECHIQUIER - ASSET MANAGEMENT COMPANY - 53, AVENUE D'IÉNA - 75116 PARIS - Phone : +33(0)1.47.23.90.90 - FAX : +33(0)1.47.23.91.91 - www.lfde.com/en-ch S.A. with a share capital of 10 047 500 € - SIREN 352 045 454 - R.C.S. PARIS - AMF approval N° 91004 - Paying agent: Banque cantonale de Genève, 17 quai de l'île, 1204 Genève

ECHIQUIER CONVEXITE SRI EUROPE D

Fund Profile

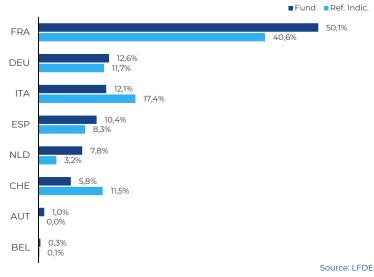
Number of positions	42
Average rating (rated issuers)	BBB+
Average maturity	2.4

Convertible Bond Profile

Average premium	62.8%
Distance to bond floor	-6.4%
Convexity -20%	-5.0%
Convexity +20%	7.5%

Geographic breakdown

(equity sensitivity %)

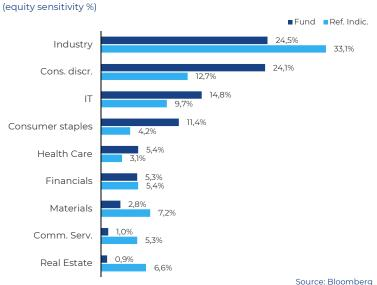


Yield of bond component 1.0% Modified duration 1.8 Source: LEDE

Equity sensitivity breakdown

Equity sensitivity		26.7%
	Including convertible bonds	26.7%
	Including options	0.0%
		Source: LFDE

Sector breakdown (GICS)

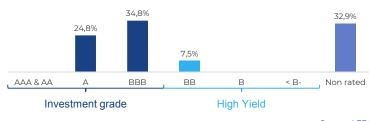


Top holdings % of the net assets

Name	Country	Sector	%
Accor CV 0.7% 12/27	FRA	Cons. discr.	2.8
JPM/Sanofi CV 0% 01/25	FRA	Health Care	2.7
Veolia Env. CV 0% 01/25	FRA	Utilities	2.6
Barclays/Mercedes CV 0% 01/25	DEU	Cons. discr.	2.6
D. Post CV 0.05% 06/25	DEU	Industry	2.6

Rating breakdown

(% of bond component)

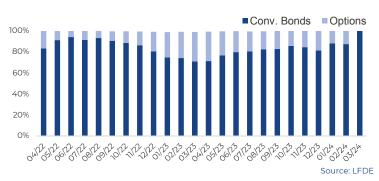


Source: LFDE

% of the equity sensitivity

Name	Country	Sector	%
Prysmian	ITA	Industry	1.6
L'Oréal	FRA	Consumer s	1.6
STMicroelectronics	NLD	IT	1.5
Amadeus IT	ESP	Cons. discr.	1.5
Accor	FRA	Cons. discr.	1.5
		Sour	ce: LFDE

Historical breakdown of equity sensitivity by instruments over two years



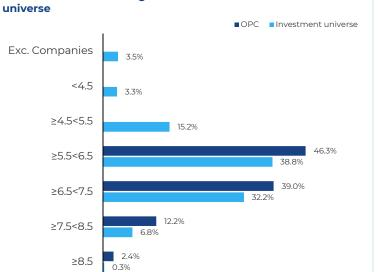
ESG Data

	24.6 %
	5.5
Fund	Investment universe
100%	58%
6.7	6.2
	100%

¹⁰Selectivity rate: percentage of the investment universe excluded due to ESC criteria ¹²Percentage of net invested assets (excluding mutual funds, cash and derivatives) covered by ESC analysis

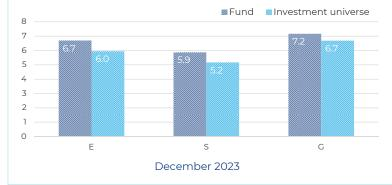
Top ESG ratings of the fund

Holdings	Country	ESG score	Е	S	G
Schneider Electric	France	8.5	9.1	8.2	8.4
Leg Immobilien	Germany	7.9	3.1	9.6	8.2
Amadeus It	Spain	7.7	10.0	6.1	7.9
Spie	France	7.6	6.7	6.8	8.1
Qiagen	États-Unis	7.6	10.0	4.3	7.8



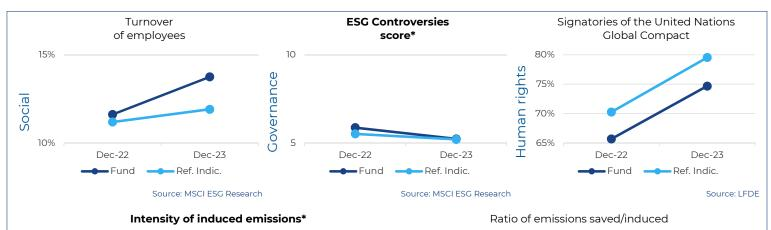
Distribution of ESG ratings of the fund and the investment

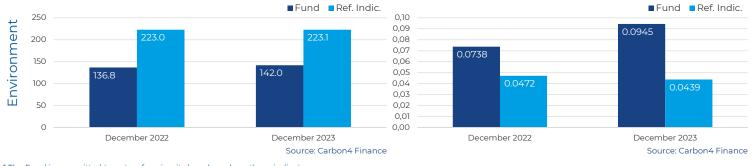
Average scores compared to the investment universe





ESG performance indicators





* The Fund is committed to outperforming its benchmark on these indicators.

LA FINANCIERE DE L'ECHIQUIER - ASSET MANAGEMENT COMPANY - 53, AVENUE D'IÉNA - 75116 PARIS - Phone : +33(0)1.47.23.90.90 - FAX : +33(0)1.47.23.91.91 - www.lfde.com/en-ch S.A. with a share capital of 10 047 500 € - SIREN 352 045 454 - R.C.S. PARIS - AMF approval N° 91004 - Paying agent: Banque cantonale de Genève, 17 quai de l'île, 1204 Genève

Methodologies and coverage rate

		12/30/2022	12/29/2023	03/31/2024			12/30/2022	12/29/2023	03/31/2024		
Turnover of employees	Portfolio	82.6%	87.0%	88.6%	ESG Controversy	Portfolio	97.2%	100.0%	97.8%		
	Ref. indicator	82.3%	84.0%	81.9%	score	Ref. indicator	100.0%	100.0%	94.7%		
					Controversy score of the portf	rtfolio = $\sum_{i=1}^{n} (Controversy Score_i \times Stock Weighting_i)$					
		12/30/2022	12/29/2023	03/31/2024			12/30/2022	12/29/2023	03/31/2024		
Signatories of the United Nations Global Compact	Portfolio	97.2%	100.0%	100.0%	Carbon	Portfolio	97.4%	97.4%	89.6%		
	Ref. indicator	97.7%	100.0%	94.7%	data	Ref. indicator	97.4%	98.6%	86.3%		
					Carbon intensity of the portfoli	n intensity of the portfolio = $\sum_{i=1}^{n} \left(\frac{\text{Investment Value}_{i}}{\text{Fund Net Asset Value}} \times \frac{\text{Carbon Emissions Scope 1.2 e 3}}{\text{Enterprise Value}_{i}} \right)$					

Ratio avoided emissions on induced emissions (CIR) = $\sum_{i=1}^{n(i)} \frac{\text{Sum of CO2 emissions savings}_i}{\text{Sum of CO2 induced emissions}_i} \times \text{Stock weighting }_1$ in the portfolio

We have not encountered any difficulties in measuring these ESG performance indicators.

ESC: Environmental, Social and Governance criteria. At La Financière de l'Echiquier, the Governance score accounts for around 60% of the ESC score. For further information related to the methodologies used to calculate ESC indicators above and on our approach as a responsible investor, please refer to our transparency code and other documents available on La Financière de l'Echiquier's website at the following link: www.lfde.com/en-ch/responsible-investment/to-find-out-more/

Sources: La Financière de l'Echiquier. The United Nations Global Compact, Carbon4 Finance, MSCI ESG Research