

# **ECHIQUIER ARTIFICIAL INTELLIGENCE B**

MARCH 2024 (data as of 03/31/2024)



Echiquier Artificial Intelligence is a SICAV compartment that invests in major international companies which benefit from or develop artificial intelligence.



907 M€ Net assets



179.01 €

#### Characteristics

06/20/2018 Inception date LU1819480192 ISIN Bloomberg code **FCHARIA I X** 

FUR Base currency

Income allocation Accumulation

MSCI WORLD NET TOTAL Ref. Indic. RETURN (en EUR)

SFDR classification Article 8

#### **Financial information**

Subscription/ redemption fee

3% max. / None

Yearly management

1.65% incl. taxes

Performance fee

Custodian

15% of the net outperformance versus the benchmark, if the fund's performance is positive

BNP Paribas Luxembourg

Valorisation frequency Cut off 10:00

Settlement

Fund administrator BNP Paribas Luxembourg

## Risk and reward profile (%)

(based on weekly figures)

	1 year 3	Years 5	Years
Fund volatility	23.4	34.4	32.6
Ref. indicator volatility	10.1	13.1	16.4
Sharpe ratio	2.2	0.1	0.5
Beta	1.8	2.0	1.4
Correlation	0.8	0.7	0.7
Information ratio	1.6	-0.3	0.1
Tracking error	16.5	26.2	24.1
Max. drawdown of the fund	-13.3	-62.8	-62.8
Max. drawdown of the benchmark	-7.5	-16.9	-33.8
Time to recovery (business days)	23.0	-	-

## Lower risk

Highest risk



This indicator represents the risk profile shown in the KID

Warning: the real risk can be very different if you opt for an exit before this period, and you could get less in return.

#### Recommended investment horizon





## **Fund Manager comments**

Echiquier Artificial Intelligence B turned in a negative monthly performance of -1.27% and turned in a positive performance of 12.47% year-to-date.

We ended the quarter well ahead of our benchmark index. March, on the other hand, was a tougher month, with cyclical sectors such as energy and commodities outperforming. By contrast, growth stocks, and in particular those in the software sector, lagged behind. The second wave of AI adoption will come from the software sector, with companies starting to monetise their new generative AI modules. However, the market has had to adjust to the fact that this monetisation will be gradual throughout the year and stronger in 2025 and beyond. At SNOWFLAKE, a leading cloud data management company, we were surprised to learn of the departure of CEO Frank Slootman, who is making way for technology expert Sridhar Ramaswamy. This is a good example of the importance of aligning corporate governance in the era of generative AI, where the nascent market requires a stronger affinity with this cutting-edge technology. Finally, NVIDIA, the fund's top performer, continues to outperform thanks to the announcement of its new generation of accelerators.

Fund Manager: Rolando Grandi

## Evolution of the performance of the fund and its reference indicator since inception (base 100)



Ref. Indic.: source Bloomberg

## **Cumulative performance (%)**

	Fund	Ref. Indic.
1 month	-1.3	+3.
YTD	+12.5	+11.
3 Years	-8.6	+39.
5 Years	+62.3	+83.
Since inception	+79.0	+91.

## Annualised performance (%)

	Fund	Ref. Indic.
1 year	+42.5	+25.8
3 Years	-2.9	+11.7
5 Years	+10.2	+12.9
Since inception	+10.6	+11.9

## Performance history (%)

													160	41
	Jan	Feb	Mar	Apr	May	Jun	Jul	Aug	Sep	Oct	Nov	Dec	Fund	Ref. Indic.
2018							+0.6	+9.5	-0.7	-11.7	+2.8	-8.1		
2019	+13.8	+8.1	+4.4	+2.2	-7.9	+7.1	+5.2	-0.8	-4.9	-0.4	+9.6	-1.6	+38.0	+30.0
2020	+12.0	-4.0	-13.3	+17.0	+19.2	+8.6	+3.1	+2.1	-0.9	+1.9	+14.4	+4.1	+78.9	+6.3
2021	+3.8	-1.9	-9.3	+3.4	-5.3	+15.2	-4.1	+8.4	-1.6	+11.3	-2.3	-7.1	+7.6	+31.1
2022	-16.6	-3.9	+0.5	-17.4	-14.8	-5.6	+12.2	+2.7	-9.6	-0.6	-7.9	-10.3	-54.2	-12.8
2023	+11.5	+5.1	+2.5	-8.7	+20.7	+3.3	+4.3	-5.2	-2.8	-4.7	+16.3	+4.6	+52.4	+19.6
2024	+5.5	+8.0	-1.3										+12.5	+11.4

## For more information

The fund is invested on financial markets. It presents a risk of capital loss Past performance is not a reliable indicator of future performance and is not constant over time. Performance of the fund and the benchmark are calculated net of income. This commercial document aims to inform you in a simple way on the fund's characteristics.

For more information about risks and fees, please refer to the KID, prospectus or contact your usual representative.

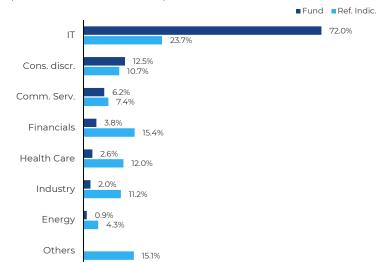
## **Fund Profile**

EV/Sales 2024	11.6
PER 2024	53.3
Yield	0.3%
Active share	81.6%

#### Cash (% of the net assets) 0.1% 35 Number of positions 594,611 Average market capitalization (M€) Median market capitalization (M€) 85,101 Source: LFDE

## Sector breakdown (GICS)

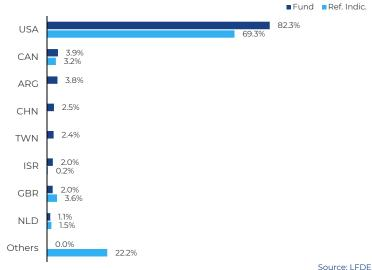
(% of the net assets without cash)



Source: Bloomberg

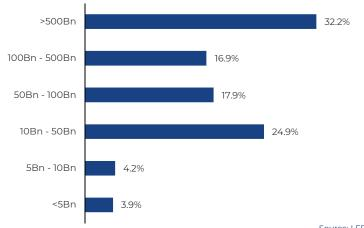
## Geographic breakdown

(% of the net assets without cash)



## Capitalization breakdown (€)

(% of the net assets without cash)



Source: LEDE

## **Top holdings**

Holdings	Country	Sector	% of the net assets
Nvidia	USA	IT	8.9
Crowdstrike	USA	IT	5.5
Amazon	USA	Cons. discr.	5.2
Servicenow	USA	IT	5.0
Microsoft	USA	IT	4.7
Datadog	USA	IT	4.2
Zscaler	USA	IT	3.9
Cloudflare	USA	IT	3.8
Mercadolibre	ARG	Cons. discr.	3.8
Palo Alto Networks	USA	IT	3.7
Total weigh	t of the top 10	holdings: <b>48.7</b> %	
			Cource: LEDE

Source: LFDE

## Performance analysis (monthly)

Top 3 contributors					
Holdings	Performance	Contribution			
Nvidia	14.3	1.2			
Alphabet	9.1	0.3			
Oracle	12.6	0.2			
Weight of the 3 contributors: 13.4%					

Fur 100			/erse 3%
	S	G	ESG
4	5.4	7.0	6.4
3	4.6	5.4	5.1
	<b>4</b> 8		

Source: LFDE, MSCI ESG Research

Flop 3 contributors						
Holdings	Performance	Contribution				
Zscaler	-20.3	-0.9				
Snowflake	-14.1	-0.6				
Palo Alto Networks	-8.4	-0.3				
Weight of the 3 contributors: 11.4%						
		Source: LFDE				

Intensity of induced emissions 32.2 Ref. Indic 112.4 Source: Carbon4 Finance

The Governance score accounts for around 60% of the ESG rating. The coverage rates for ESG analysis vary from fund to fund and may change over time.

For further information related to the methodologies used to calculate ESG indicators, please refer to our transparency code available on <a href="www.lfde.com/en/responsible-investment/to-find-">www.lfde.com/en/responsible-investment/to-find-</a> out-more/